MODEL 05603B WIND SENSOR INTERFACE

INTRODUCTION

The Wind Sensor Interface provides calibrated analog DC voltage signals for wind speed and wind direction. The unit consists of a circuit board assembly in a weather resistant junction box. All cable connections are made in the junction box. See wiring diagram below.

IMPORTANT!

The Wind Sensor Interface provides a calibrated voltage output signal for wind speed and wind direction. Externally connected devices should be reviewed for compatibility and correct signal scaling.

Repairs should be attempted only by qualified service personnel.

WARRANTY

This product is warranted to be free of defects in materials and construction for a period of 12 months from date of initial purchase. Liability is limited to repair or replacement of defective item. A copy of the warranty policy may be obtained from R. M. Young Company.

CE COMPLIANCE

This product has been tested and shown to comply with European CE requirements for the EMC Directive. Please note that shielded cable must be used.

SPECIFICATIONS

Power Requirement: 8-24 VDC (5 mA @ 12 VDC)

Temperature Range: -50 to 50°C (-58 to 122°F)

Inputs: YOUNG Wind Monitor series of sensors

Wind Speed AC sine wave, Frequency proportional to

wind speed.

3 pulses per revolution. Input sensitivity nom.

40 mV p-p

Wind Direction Analog voltage from azimuth potentiometer.

Excitation is supplied from interface circuit to

potentiometer.

Outputs:

Wind Speed 0 to 1.00 VDC full scale

0 to 5.00 VDC optional

Circuit time constant 0.2 second Wind Direction 0 to 1.00 VDC for 0 to 360°

0 to 5.00 VDC optional

Overall accuracy:

± 1% of full scale over temperature and supply

voltage range

Dimensions: 110 mm (4.3 in) W x 75 mm (2.9 in) H x 56 mm

(2.2 in) D

Mounting: U-bolt for vertical pipe 25-50mm (1.2 in) Dia

Declaration of Conformity

Application of Council Directives:

89/336/EEC

Standards to which Conformity is Declared:

EN 50082-1 (IEC 801-2, 3, 4)

Manufacturer's Name and Address:

R. M. Young Company Traverse City, MI, 49686, USA

Importer's Name and Address:

See Shipper or Invoice

Type of Equipment:

Meteorological Instruments

Model Number / Year of Manufacture:

05603B/1996

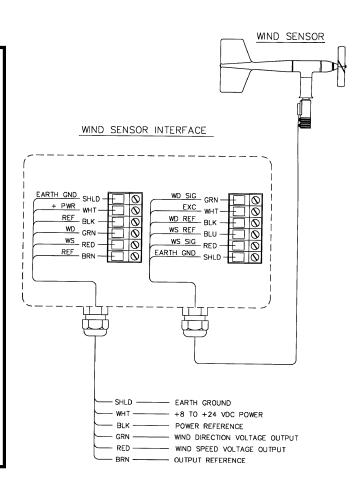
I, the undersigned, hereby declare that the equipment specified conforms to the above Directives and Standards.

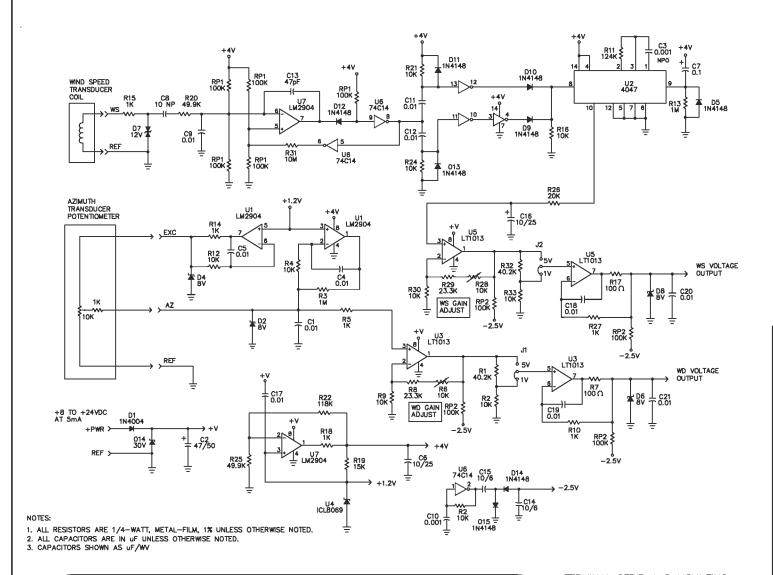
Date / Place:

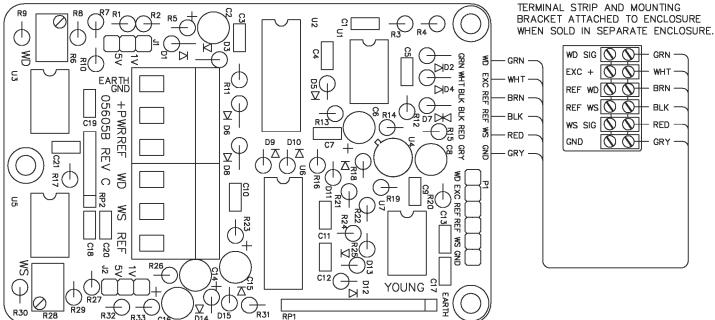
Traverse City, Michigan, USA February 19, 1996

David Poinsett

R & D Manager, R. M. Young Company







MODEL 05603B	DWG A	PRD 08-00
WIND SENSOR INTERFACE (REV C)	DWN KL	DWG 08-00
CIRCUIT DIAGRAM AND COMPONENT LAYOUT	CHK	B05603B
RM YOUNG CO TRAVERSE CITY MI 49686 II S A 231-946-3980		